

EPC Fixture Mounted Series

Emergency power control for generator and mini inverters. Supplies power to switched lighting fixtures.



Mechanical specifications

- UL94-5VA rating
- Shipping weight: 8 oz
- Damp location
- Temperature: 32°F 140°F (0°C 60°C)
- Color: Black
- Body size: 4.9" x 0.9" x 1.2"

Emergency Operation

• The EPC-2-FM-L & EPC-2-FM-D-L will operate any lamp type in the designated fixture for the duration of the generator or mini inverter supply

Initial illumination

 The EPC-2-FM-L & EPC-2-FM-D-L will operate the designated lamp at full light output

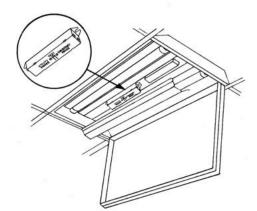
Approval

UL924 Listed

Wiring diagrams

• Visit our website: lightalarms.com

Mounting



Housing

- Thermoplastic UL94-5VA suitable for plenum installations
- Compatible with LED, fluorescent and incandescent lamp types including standard, energy-saving, and electronic AC drivers and ballasts¹

Mounting

• Wall and ceiling mount

Options

- 0-10V Dimming standard on the EPC-FM-2-D-L model
- Advanced Diagnostics standard EPC-2-FM-L and EPC-2-FM-D-L

Lamp types

- Filed selectable fire alarm, remote test option
- During utility power interruption, automatically connects generator or inverter circuit to emergency fixture and bypasses switching control to full light output for duration of inverter or generator supply

Lumen output

- Allows switching control of emergency fixtures during normal operation
- Allows auxiliary generator power on a switched lighting fixture

Power requirements

• Dual voltage 120/277V 60Hz

Approvals

• Meets or exceeds all National Electrical Code and Life Safety Code Emergency Lighting Requirements

Warranty (subject to proper installation and maintenance)

Unit has a five-year warranty

Detailed warranty terms located on page 197 or online at: www.lightalarms.com

¹ When using EPC-FM-2-L & EPC-FM-2-D-L to control more than 10 emergency ballasts with a high corrective power factor capacitor, consult factory for more information regarding inrush currents.



UL924 LISTED

Ordering information

| 5 | е | ы | e | S |
|---|---|---|---|---|
| - | - | - | - | - |

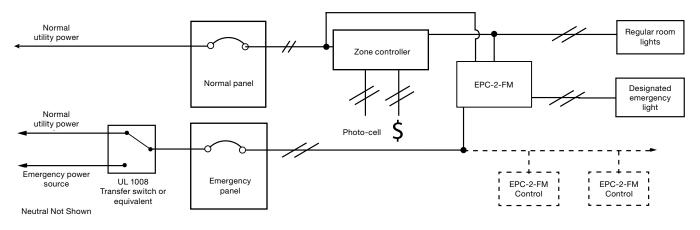
EPC-2-FM-L= Emergency transfer switch fixture mounted with Advanced Diagnostics

EPC-2-FM-D-L= Emergency transfer switch fixture mounted with Advanced Diagnostics and 0-10 dimming

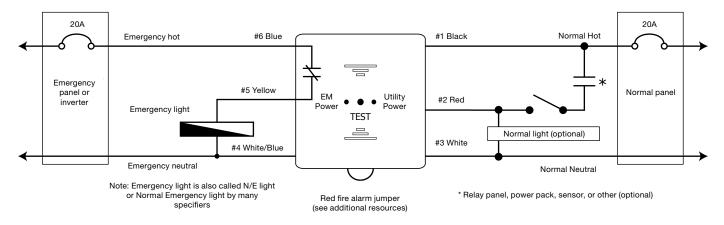
Example: EPC-2-FM-D-L



Single line drawing



Wiring diagram



Specifications

| Electrical | |
|---------------------|--------------------------------|
| Model number | EPC-2-FM |
| Sensing input | 120V-277V |
| LED load rating | 3A (120-277V) |
| Ballast load rating | 5A (120-277V) |
| Incandescent load | 360W (120V)/600W (277V) |
| Warranty | Five-year replacement warranty |

| Mechanical | | | |
|-----------------------|------------------------------------|--|--|
| Mounting | Fixture mount, panel mount | | |
| Rating | UL94-5VA, Damp location rated | | |
| Shipping weight/Color | 8 oz./Black | | |
| Temperature | 32°F - 32°F (0°C - 60°C) | | |
| - | - | | |
| Body size | 125mm X 25.4 mm X 30mm (L X H X W) | | |

NOTE When using EPC in conjunction with Lightalarms Mini-Inverter, the inverter must be non self-test/self diagnostics model.