TS Series

Designed for unobtrusive use in T-bar ceilings









Housing

- · Steel housing
- Standard off-white finish, optional black finish
- Lighting heads, available in thermoplastic or decorative die-cast aluminum
- · Choice of MR16 LED lamp wattages

Mounting

- · Fully recessed ceiling
- · Hanger bars included for lay-in installation in t-bar grid

Electronics

- · Pulse plus charger
- · Low voltage disconnect
- Automatic brownout protection
- · Battery lock-out
- Fused output circuit
- Optional Advanced Diagnostics
- Optional Nexus® monitoring system
- 120/277 60Hz

Choice of sealed maintenance-free battery

- 6V or 12V lead-calcium battery
- 12V nickel-cadmium battery

Approvals

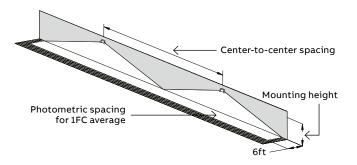
- UL 924 listed
- · NYC approved

Warranty

· Unit has a five-year limited warranty Detailed warranty terms located on page 202 or online at: www.emergi-lite.com/usa/files/EL_Warranty.pdf

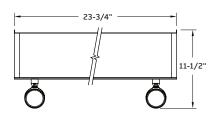
Photometry performance

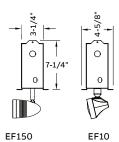
	Spacing center-to-center (feet)			
Lamp	7' mounting height	15' mounting height		
LA	43'	36'		
LB	81'	64'		
LG	55'	43'		
LI	71'	56'		
LJ	100'	85'		



Dimensions

Dimensions are approximate and subject to change.





Unit rating

			Battery capacity in watts			
Sealed maintenance-free battery types	DC voltage	Model number	1 1/2 hrs	2 hrs	3 hrs	4 hrs
Lead-calcium	6	TSM18	18	12	10	7
Lead-Calcium	12	12TSM36	36	25	20	14
Nickel-cadmium	12	12TSC50	50	36	25	18

Accessories (order as a separate item)

Description	Suffix
Remote test switch (metal face plate)	RTS
Remote test switch (plastic face plate)	RTS-1

How to order

Series	Series/battery type/capacity	# of heads	Head style	Lamp type/wattage	Options
Blank=	Lead-calcium	-0 = No head	10 = EF10 mini	LA= 6V-4W,	-AD= Advanced Diagnostics
Factory white	TSM18= 6V-18W lead-calcium	-2= Two heads	plastic MR16	MR16 LED	(audible)¹
B =Black	12TSM36= 12V-36W lead-calcium		150 = EF150	LB = 6V-5W,	-ADNA= Advanced Diagnostics
enclosure			heads MR16	MR16 LED	(non-audible) ¹
	Nickel-cadmium			LG = 12V-4W,	-D3= Time delay (15 minutes) ²
	12TSC50= 12V-50W nickel-cadmium			MR16 LED	-NEX= Nexus® wired
				LI= 12V-5W,	(consult your sales
				MR16 LED	representative)
				LJ = 12V-6W,	-NEXRF= Nexus® wireless
				MR16 LED	(consult your sales
					representative)

Example: BRSM18-210LA-AD

¹Minimum lamp load required: 20% of unit capacity. ²Time delay available with AD or ADNA models only.